



Your Benefits at a Glance

In order for your customers to benefit from eBill, they must be able to activate your company as an invoice issuer in the eBill portal. There are four registration methods, three via online banking and one directly via the customer portal or your online shop.

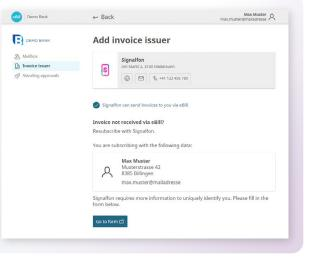
1. Registration via the Invoice Issuer Search

You can sign up for eBill using the invoice issuer search in the online banking of your customers. All companies that offer eBill are listed under the heading "Invoice issuers". Your company can also be found quickly and easily using the search field. Once the registration form has been completed, the invoice issuer relationship is activated, and you can start sending invoices to your customers via eBill.

Invoice issuers must be able to process registrations using the following information:

- Surname
- Postal address:
- Email address or UID (if available)

If this information is not sufficient, the invoice issuer can define an additional identification feature to be registered by the invoice recipient (e.g. customer number).



2. Direct registration

When entering an invoice (QR-bill, IBAN), online banking automatically notifies your customers of the option to register with your company for eBill.

At the same time, this information allows you to register directly with the invoice issuer without having to search for them explicitly in a list.

Invoice issuers process registrations based on the following information:

- Last name
- Mailing address:
- · E-mail address or UID (if available)
- Payment reference number Bank account number

	Payments	Cards	Mailbox		
Enter payment	eBill	Templates	Direct debits	Standing orders	
Payment e We have accepte PATE CHO 1234 5678 Signalfon L Radar Street 9876 Sample ORDS# CHF 82.70	ed the following paymen 19123 45670 .td t1-9	Activate el	fers eBill. s easily, securely, and l.	ви)	

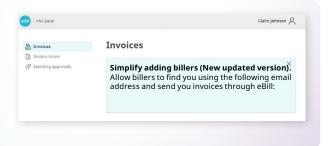
3. Look-up (automatic addition of invoice issuers)

Any eBill invoice issuer can have network partner perform a query in the look-up database. Using the e-mail address or the company identification number (UID), the invoice issuer can conduct a comparison with its customer database. If they match, they can send invoices to their customers via eBill without further registration. The customer knows the look-up function as "Adding invoice issuers automatically".

Over one million eBill users have already activated this function - and the number is increasing daily and are thus signaling that they would like to receive eBill invoices. The potential is therefore huge and can be easily exploited.

Requirements:

- · Matching with the look-up database is provided by the network partner.
- The invoice issuer must have e mail addresses or UIDs to uniquely identify their customers.
- The invoice recipient must already be registered with eBill and have activated the look-up function.



4. Registration in the Invoice Issuer's Customer Portal or Online Shop

Invoice issuers may register in the customer portal or online store to integrate eBill into their sales processes, thereby offering customers the option of eBill. System integration is available in both the customer portal and the online shop.

Requirements:

- The network partner must provide the function to the invoice issuer.
- The invoice issuer must integrate the function into their own customer portal or online shop.
- The invoice recipient must be registered for eBill and provide the correct eBill e-mail address.

Mock-up: visualization and process flow:

- 1. The invoice recipient has access to the invoice issuer's customer portal and selects eBill as payment method.
- 2. Once the e-bill e-mail address has been provided, the recipient will receive an e-mail containing an activation code.
- 3 The invoice recipient enters the activation code in the customer portal, thereby confirming their acceptance of the invoice.

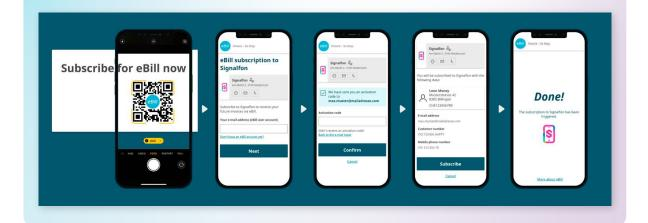
		Invoice issuer p To: You (john.de@ eBill confirmation of Good day	de		
Invoice issuer portal	Invoice issuer portal	Invoice issuer por	suer po	ortal \varTheta	Invoice issuer portal
Personal data	Personal data Personal data Address Of Investing account		irmotion code so that your and your eBil invoices. eBil.	~ ~	Personal data V Address V O Inviking account
Pieces telect your payment method	Payment method ethal et	Presse anter the a - most address you have regative or cells. In the next date, effit will and you o confination cade to this e musi. E.c.mill from effit john.doe@molprovider.ch Combine	An a-mail has been and the down	h	You can use your involves of any time in the source of the involve state of the involve issuer ports.

5. Registration with QR Code (Individual or Generic)

Registering with an invoice issuer using a QR code is another modern way for eBill recipients to quickly and easily register with an invoice issuer for eBill. Invoice issuers receive individual or generic QR codes from their network partners and send them to their

To use this registration method, the invoice issuer's eBill network partner must offer this function and the invoice issuers must have actively integrated it into their processes. In addition to the individual QR code that can already be used, a generic QR code will also be available for the invoice issuer login starting in July 2025. customers. The QR codes allow customers to register with the invoice issuers for eBill. By scanning the QR code, the customer is redirected to the invoice issuer's registration process, making it quick and easy to sign up for eBill.

The success of this option depends on the invoice issuer publicizing this payment option, e.g., by sending the QR code by e-mail or letter.



Switch to eBill Now!

If you wish to send digital invoices to customers as a company, you need the services of a network partner. This partner will facilitate the connection to the eBill infrastructure and provide guidance on the subsequent steps following the transition.



Find out more at **ebill.ch**

None of the information contained herein constitutes an offer or a recommendation to buy or sell any financial instrument. SIX Group Ltd and its direct and indirect subsidiaries (hereafter: "SIX") are liable neither for the completeness and accuracy of the information given, nor for any loss incurred as a result of action taken on the basis of information provided in this or any other SIX publication. SIX expressly reserves the right to change the conditions or the product combination at any time © SIX Group Ltd, 2024. All rights reserved.